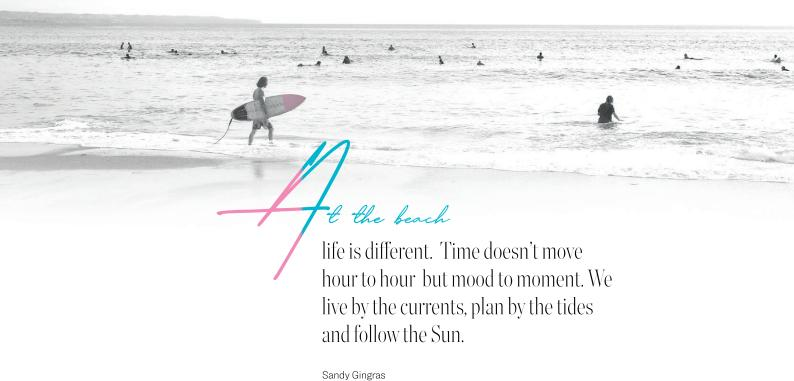




**UNIT & FLOOR PLANS** 









# Miami-inspired lifestyle

A classy, elegant, and cosmopolitan island lifestyle in the center of Dubai, with resort-style relaxation surrounded by untouched nature and soothing waterways, and stunning views of the Dubai skyline and the world's largest tower.



In the Waterfront District of Sobha Hartland

Sobha Hartland enjoys a waterfront boardwalk that is exclusive to the residents of its community who enjoy their evenings as is meant to be.







Waterfront lifestyle



Hustle · sweat · respect






Indoor & Outdoor GYMNASIUM

Kefresh vegain




A Pristine Adult & Kids SWIMMING POOL





SAUNA ROOM



A Dedicated Playing Area FOR YOUR KIDS



RETAIL & RESTAURANTS





A dedicated barbecue zone TO ENJOY YOUR WEEKENDS





## 1-4 bedroom Waterfront Apartments starting from ${\bf 1.3~MN}^*$

### Payment Plan

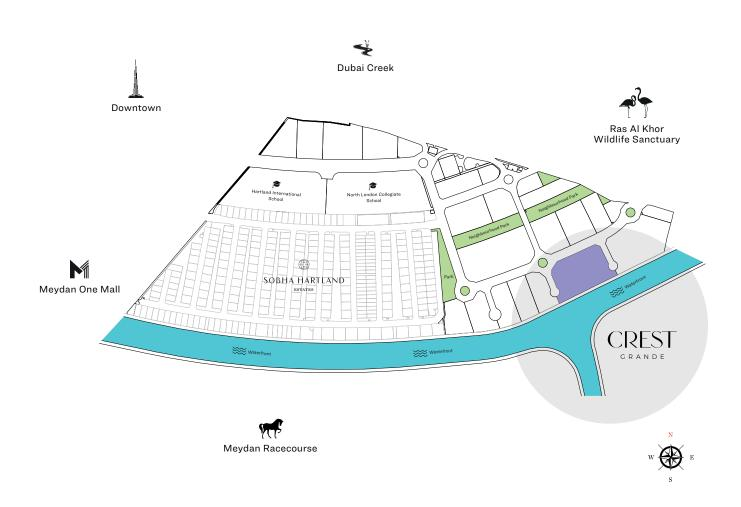
60% during construction

40% 2 year post completion MASTER PLAN

**FLOOR PLANS** 

**RESIDENTIAL UNIT PLANS** 

#### LOCATION IN THE MASTERPLAN



#### APARTMENT FEATURES



Landmark views



Covered car parking

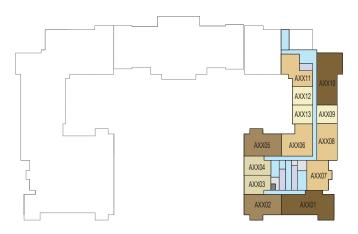


Fully fitted kitchens

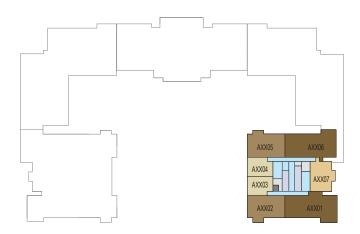


Bedroom wardrobe in all units





LEVEL 07-12



LEVEL 15-22 & 24-41



#### TYPE A (with Balcony) - VARIANT 3

#### **TOTAL SALEABLE AREA**

SUITE = 661.12 SQ.FT BALCONY = 68.14 SQ.FT TOTAL = 729.25 SQ.FT



LEVEL 07-12

UNIT



List of unit numbers with this unit plan:

#### **VIEWS**

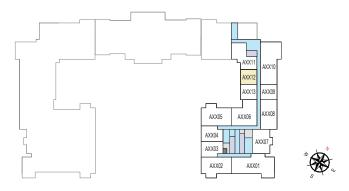
Waterfront, Hartland A0709, A0809, A0909, A1009, A1109, A1209



#### TYPE A (with Balcony) - VARIANT 4

#### **TOTAL SALEABLE AREA**

SUITE = 660.15 SQ.FT BALCONY = 73.41 SQ.FT TOTAL = 733.56 SQ.FT



LEVEL 07-12

UNIT



List of unit numbers with this unit plan:

#### **VIEWS**

Amenities A0712, A0812, A0912, A1012, A1112, A1212



#### TYPE A (with Balcony) - VARIANT 5

#### **TOTAL SALEABLE AREA**

SUITE = 660.80 SQ.FT BALCONY = 73.41 SQ.FT TOTAL = 734.21 SQ.FT



LEVEL 07-12

UNIT



List of unit numbers with this unit plan:

**VIEWS** 

Amenities A0713, A0813, A0913, A1013, A1113, A1213



#### TYPE D (with Balcony) - VARIANT 1

SUITE RANGE = 837.22 SQ.FT - 837.86 SQ.FT BALCONY RANGE = 110.65 SQ.FT - 110.87 SQ.FT TOTAL = 948.09 SQ.FT - 948.52 SQ.FT



LEVEL 07-12 LEVEL 15-22 & 24-41

UNIT



List of unit numbers with this unit plan:

#### **VIEWS**

Waterfront, Amenities A703, A803, A903, A1003, A1103, A1203

Waterfront, Amenities, Hartland A1503

Waterfront, Hartland, Downtown A1603, A1703, A1803, A1903, A2003, A2103, A2203, A2403, A2503, A2603, A2703, A2803, A2903, A3003, A3103, A3203, A3303, A3403, A3503, A3603, A3703

Waterfront, Hartland, Downtown, Burj Khalifa A3803, A3903, A4003, A4103



#### TYPE D (with Balcony) - VARIANT 2

SUITE RANGE = 836.89 SQ.FT - 838.94 SQ.FT BALCONY RANGE = 109.58 SQ.FT - 110.87 SQ.FT TOTAL = 947.76 SQ.FT - 948.52 SQ.FT



UNIT



List of unit numbers with this unit plan:

#### **VIEWS**

Waterfront, Amenities A704, A804, A904, A1004, A1104, A1204

Waterfront, Amenities, Hartland A1504

Waterfront, Hartland, Downtown A1604, A1704, A1804, A1904, A2004, A2104, A2204, A2404, A2504, A2604, A2704, A2804, A2904, A3004, A3104, A3204, A3304, A3404, A3504, A3604, A3704

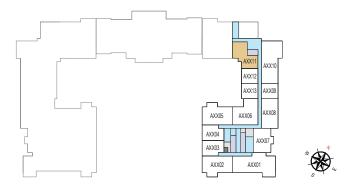
Waterfront, Hartland, Downtown, Burj Khalifa A3804, A3904, A4004, A4104



TYPE D (with Maid Room + 2 Balconies)

#### **TOTAL SALEABLE AREA**

SUITE = 1,219.55 SQ.FT BALCONY = 125.61 SQ.FT TOTAL = 1,345.17 SQ.FT



LEVEL 07-12

UNIT



VIEWS

Amenities A0711, A0811, A0911, A1011, A1111, A1211



TYPE F (with Maid Room + Balcony)

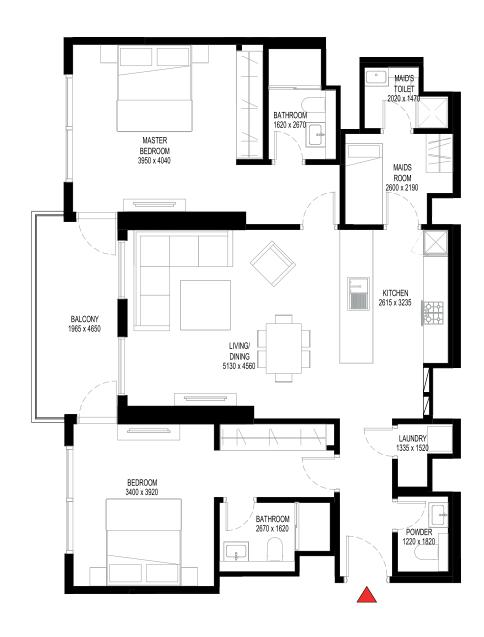
#### **TOTAL SALEABLE AREA**

SUITE = 1,215.46 SQ.FT BALCONY = 109.58 SQ.FT TOTAL = 1,325.04 SQ.FT



LEVEL 07-12

UNIT



List of unit numbers with this unit plan:

#### **VIEWS**

Waterfront, Hartland A707, A807, A907, A1007, A1107, A1207



### TYPE G (with Maid Room + Balcony)

#### **TOTAL SALEABLE AREA**

SUITE = 1,215.89 SQ.FT BALCONY = 334.54 SQ.FT TOTAL = 1,550.43 SQ.FT

UNIT





List of unit numbers with this unit plan:

**VIEWS** 

A0706, A0806, A0906, A1006, A1106, A1206



TYPE J (with Maid Room + Balcony)

#### **TOTAL SALEABLE AREA**

SUITE = 1,254.96 SQ.FT BALCONY = 137.67 SQ.FT TOTAL = 1,392.63 SQ.FT



LEVEL 07-12

UNIT



List of unit numbers with this unit plan:

**VIEWS** 

Waterfront, Hartland A708, A808, A908, A1008, A1108, A1208



TYPE L (with Maid Room + Balcony)

#### **TOTAL SALEABLE AREA**

SUITE = 1,242.91 SQ.FT BALCONY = 108.18 SQ.FT TOTAL = 1,351.09 SQ.FT



LEVEL 15-22 & 24-41

UNIT



List of unit numbers with this unit plan:

#### **VIEWS**

Waterfront, Hartland, Ras Al Khor A1507, A1607, A1707, A1807, A1907, A2007, A2107, A2207, A2407, A2507, A2607, A2707, A2807, A2907, A3007, A3107, A3207, A3307, A3407, A3507, A3607, A3707, A3807, A3907, A4007, A4107



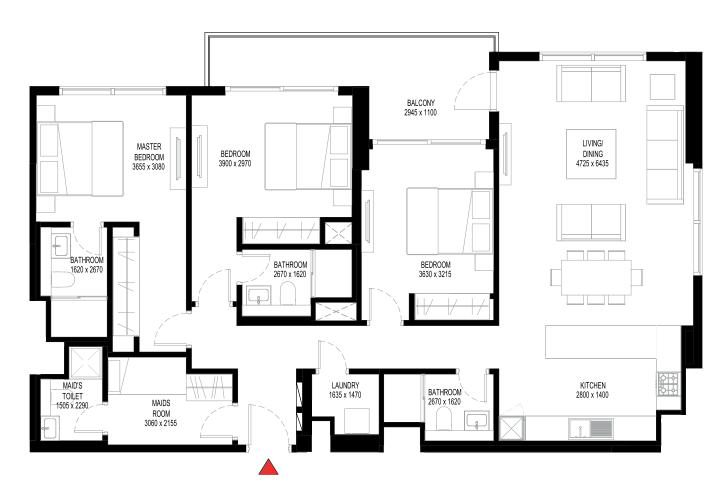
#### TYPE A (with Maid Room + Balcony) - VARIANT 1

#### **TOTAL SALEABLE AREA**

SUITE = 1,477.67 SQ.FT BALCONY = 140.58 SQ.FT TOTAL = 1,618.25 SQ.FT



UNIT



List of unit numbers with this unit plan:

#### **VIEWS**

Waterfront, Amenities A702, A802, A902, A1002, A1102, A1202

Waterfront, Amenities, Hartland A1502

Waterfront, Hartland, Downtown A1602, A1702, A1802, A1902, A2002, A2102, A2202, A2402, A2502, A2602, A2702, A2802, A2902, A3002, A3102, A3202, A3302, A3402, A3502, A3602, A3702

Waterfront, Hartland, Downtown, Burj Khalifa A3802, A3902, A4002, A4102



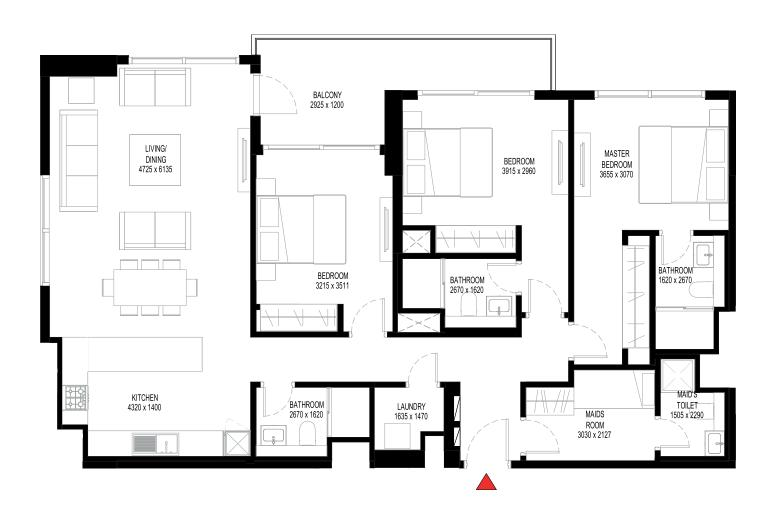
#### TYPE A (with Maid Room + Balcony) - VARIANT 2

#### **TOTAL SALEABLE AREA**

SUITE = 1,476.92 SQ.FT BALCONY = 140.04 SQ.FT TOTAL = 1,616.95 SQ.FT



UNIT



List of unit numbers with this unit plan:

#### **VIEWS**

Waterfront, Amenities A705, A805, A905, A1005, A1105, A1205

Waterfront, Hartland, Ras Al Khor, Downtown A1505, A1605, A1705, A1805, A1905, A2005, A2105, A2205, A2405, A2505, A2605, A2705, A2805, A2905, A3005, A3105, A3205, A3305, A3405, A3505, A3605, A3705

Waterfront, Hartland, Ras Al Khor, Downtown, Burj Khalifa A3805, A3905, A4005, A4105



TYPE A (with Maid Room + Balcony)

#### **TOTAL SALEABLE AREA**

SUITE = 1,999.50 SQ.FT BALCONY = 203.65 SQ.FT TOTAL = 2,203.16 SQ.FT



LEVEL 15-22 & 24-41

UNIT



List of unit numbers with this unit plan:

#### **VIEWS**

Waterfront, Hartland, Ras Al Khor, Downtown A1506, A1606, A1706, A1806, A1906, A2006, A2106, A2206, A2406

Waterfront, Hartland, Ras Al Khor, Downtown, Burj Khalifa A2506, A2606, A2706, A2806, A2906, A3006, A3106, A3206, A3306, A3406, A3506, A3606, A3706, A3806, A3906, A4006, A4106



TYPE B (with Maid Room + Balcony)

#### **TOTAL SALEABLE AREA**

SUITE = 1,940.95 SQ.FT BALCONY = 201.18 SQ.FT TOTAL = 2,142.13 SQ.FT



LEVEL 07-12

UNIT



List of unit numbers with this unit plan:

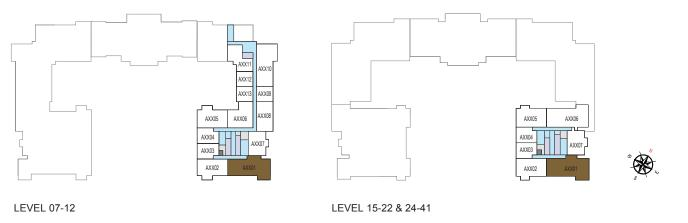
**VIEWS** 

Waterfront, Hartland, Ras Al Khor A710, A810, A910, A1010, A1110, A1210



TYPE C (with Maid Room + Balcony)

SUITE RANGE = 2,139.43 SQ.FT - 2,139.54 SQ.FT BALCONY RANGE = 203.87 SQ.FT - 204.08 SQ.FT TOTAL RANGE = 2,343.30 SQ.FT - 2,343.63 SQ.FT



UNIT



List of unit numbers with this unit plan:

#### **VIEWS**

Waterfront, Hartland A701, A801, A901, A1001, A1101, A1201

Waterfront, Hartland, Ras Al Khor A1501, A1601, A1701, A1801, A1901, A2001, A2101, A2201, A2401, A2501, A2601, A2701, A2801, A2901, A3001, A3101, A3201, A3301, A3401, A3501, A3601, A3701, A3801, A3901, A4001, A4101



## SOBHA